

CONTRACTOR:	
PROJECT:	DATE:
PREPARED BY:	MODEL#:

SERIES SPECIFICATIONS



DCLED SERIES

The DCLED is an expertly designed indoor cylinder light fixture. Assembled with LED technology, the DCLED offers all architects and designers various options from lumen outputs, driver controls and color finishes.











FEATURES & SPECIFICATIONS

Housing Material

Seamless spun aluminum

Reflector

Aluminum Alzak

Housing Thickness

0.060 ln.

Aperture Size

Listing

UL listed to US safety standards. Suitable for damp locations.

Dimmable

0-10v dimming

Warranty

5-year limited warranty

ELECTRICAL SPECIFICATIONS

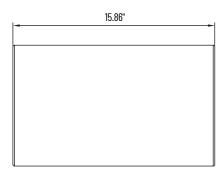
1500 LM

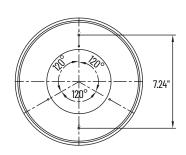
3000 LM

Input Voltage	100-277VAC ±10%	100-277VAC ±10%		
Input Current	0.2A	0.3A		
Frequency	50-60Hz	50-60Hz		
Wattage	21.2	33.6		
Ambient Temp. $-20^{\circ}\text{C} \sim 50^{\circ}\text{C}$		-20°C ~ 50°C		

^{*}Please consult factory for list of approved dimmers

LINE DRAWINGS







CONTRACTOR:	
PROJECT:	DATE:
PREPARED BY:	MODEL#:

ORDERING INFORMATION

Example: DCLED8-15D1-P-3-WH-WH

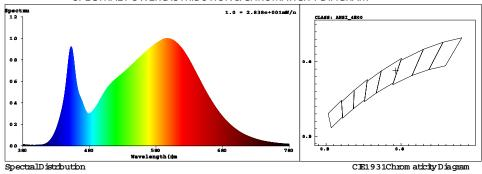
SERIES	SIZE	LUMENS	MOUNTING	COLOR TEMP	HOUSING FINISH	REFLECTOR	EMERGENCY OPTION
DCLED	[8]:8"	[-15D1]: 1500Lm [-30D1]: 3000Lm	[-P] : Pendant* [-C] : Ceiling Mount [-S] : Suspended**	[-3] : 3000K [-4] : 4000K [-5] : 5000K	[-WH] : White [-BK] : Black	[-CL] : Clear [-WH] : White	[BLANK] : No Option [EM] : Emergency Back up

^{*}Downrod supplied by others.

Please note DCLED ships standard with white cord & canopy, if black is needed please order CH48"-CORD-5WIRE-DIM-BLACK separately.

PERFORMANCE SPECIFICATIONS

SPECTRAL POWER DISTRIBUTION & CHROMATICITY DIAGRAM



^{**48&}quot; cord provided.