

CONTRACTOR:	
PROJECT:	DATE:
PREPARED BY:	MODEL#:

DESCRIPTION



TCLED series

The TCLED series of commercial grade luminaires is designed for general illumination in commercial, industrial and retail lighting applications. The 3" housing design makes this fixture series a great fit for all lighting applications.



FEATURES AND SPECIFICATIONS

Intended Use

The TCLED LED recessed troffer series provides all of the great benefits of an LED luminaire, while maintaining the familiar look of traditional linear fluorescent troffer. This allows for a seamless transition to LED without disrupting the look of the overall space. These benefits make the TCLED a great choice for school, office, retail, residential and hospital applications. Certain airborne contaminants can diminish integrity of acrylic.

Construction

Full unibody construction along with chamfered corners and powder coat after fabrication allows for safe, easy installation. The shallow depth of 3" allows for easier installations into restricted plenum applications. The body is constructed of 24 gauge, made in USA commercial grade steel with hot dip galvanized finish (6.5µm on both sides).Finish: Paint after fabrication (PAF) of galvanized body adds high resistance to rust over its lifetime.

Optics

Highly transmissive prismatic pattern (0.095" thickness) P1 lens helps to diffuse the LED source pixilation, without compromising light output.

Electrical

Long-life LEDs PCB mounted, coupled with high-efficiency drivers, provide extended service life. The TCLED delivers up to 131 lumens per watt and LED Lumen maintenance of L80/60,000 hours.

Dimming

0-10V dimming. Consult factory for dim to off, auxiliary power 12/20/24Vdc and 0-10V step dimming to programmable levels.

Installation

Drivers and internal components are accessible from the floor in standard products. LED boards include plug-in connectors for future upgrades. Damp location listed. Not intended for continuous row mounting.

Listings

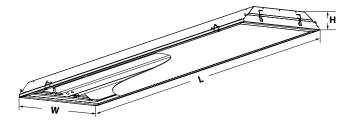
UL listed to US and Canadian safety standards. Damp location listed. For use in ambient operating temperatures ranging from -40° C to 40° C.

Warranty

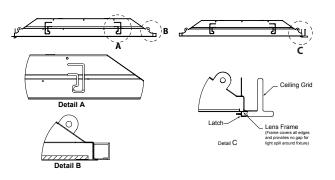
5-year limited warranty.

NOTE: Actual performance may differ as a result of end-user environment and application. All values are design or typical values, measured under laboratory conditions at 25 $^{\circ}$ C. Specifications subject to change without notice.

LINE DRAWING



SIZE	W	H	L
2'x2'	23.75"	3"	23.88"
2'x4'	23.75"	3"	47.69"





CONTRACTOR:	
PROJECT:	DATE:
PREPARED BY:	MODEL#:

ORDERING INFORMATION

EXAMPLE: TCLED22-40D1P1L840

SERIES	SIZE	DRIVER & LUMENS*	LENS	CRI	COLOR TEMP	OPTIONS**	EMERGENCY	FINISH
TCLED	[22] : 2'x 2'	[-30D1] : 3000 lm [40D1] : 4000 lm [50D1] : 5000 lm [60D1] : 6000 lm [-7001] : 7000 lm [-8001] : 8000 lm [-90D1] : 9000 lm [-100D1] : 10,000 lm [-30D1] : 3000 lm [40D1] : 4000 lm [50D1] : 5000 lm	LENS [Blank] : No Door [P1] : .080 Prismatic Acrylic [P2] : .125 Prismatic Acrylic [LC1] : .080 Clear Acrylic [LF1] : .080 Frosted Acrylic	[L8] : CRI±80	[35] : 3500K [40] : 4000K [50] : 5000K	[F] : Fuse [W6-3] : Flex Wip-6' 3 Wire [W6-3DIM] : Flex Wip-6' 3 Wire Dim [W6-4]:Flex Wip-6' 4 Wire 2 Cir [W6-4DIM]:Flex Wip-6' 4 Wire 2 Cir Dim [W10-3]:Flex Wip-10' 3 Wire [W10-3DIM]:Flex Wip-10' 3 Wire Dim [W6] : Wire Guard	[-EM] : 10% Emergency Light	[Blank] : White [-BK] : Black
		[-7001] : 7000 lm [-8001] : 8000 lm [-9001] : 9000 lm [-10001] : 10,000 lm [-10002] : 10,000 lm [-17502] : 17,500 lm [-20002] : 20,000 lm						

* Additional cord and plug configurations available. please consult factory ** Higher lumen options available. Please consult factory.

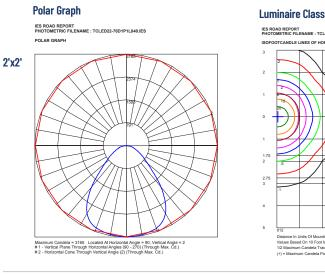
PERFORMANCE SPECIFICATIONS

DADT#	LUMEN	LUMENS	LPW	LUMENS	LPW	LUMENS	LPW	LUMENS	LPW	MAX
PART#	PACKAGE	@ 3	000K	@ 3	@ 3500K		@ 4000K		@ 5000K	
TCLED22-30D1	3000	3464	98	2740	102	2876	109	2877	109	35.51
TCLED22-40D1	4000	3609	96	3609	96	3784	102	3808	102	37.49
TCLED22-50D1	5000	4585	96	4580	95	4865	102	4843	102	48.03
TCLED22-60D1	6000	5437	94	5440	94	5782	100	5705	99	58.15
TCLED22-70D1	7000	6628	93	6537	92	6931	99	6961	98	71.48
TCLED22-80D1	8000	7419	94	7341	93	7819	100	7829	99	79.33
TCLED22-90D1	9000	8712	96	8626	95	9097	101	9205	102	90.82
TCLED22-100D1	10,000	9503	94	9490	93	9922	99	10041	100	101.8
TCLED24-30D1	3000	2768	120	2880	124	2999	131	3003	131	23.18
TCLED24-40D1	4000	3924	117	3899	116	4134	124	4163	125	33.68
TCLED24-50D1	5000	4675	107	4954	115	5183	122	5228	123	43.77
TCLED24-60D1	6000	5802	110	5973	113	6296	121	6314	121	52.86
TCLED24-70D1	7000	6360	105	6451	113	6769	121	6815	121	60.56
TCLED24-80D1	8000	7888	109	7940	110	8463	118	8490	118	72.53
TCLED24-90D1	9000	8746	107	9004	108	9322	116	9468	117	83.16
TCLED24-100D1	10,000	9861	107	9868	106	10253	114	10443	115	92.73

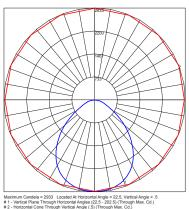


CONTRACTOR:	
PROJECT:	DATE:
PREPARED BY:	MODEL#:

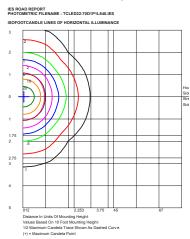
PHOTOMETRIC REPORTS



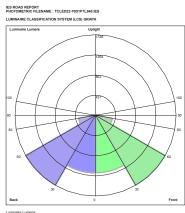
2'x4' IES ROAD REPORT PHOTOMETRIC FILENAME : TCLED24-70D1P1L830.IES POLAR GRAPH



Luminaire Classification Graph

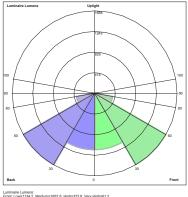


Isocandela Plot



Luminaire Lumens: Front: Low=1233.1, Medium=1725.6, High=370.7, Very High=63.7 Back: Low=1233.1, Medium=1725.6, High=370.7, Very High=63.7 Uplight: Low=0.3, High=0.0 BUG Rating : B3-U1-G1

IES ROAD REPORT PHOTOMETRIC FILENAME : TCLED24-70D1P1L830.IES LUMINAIRE CLASSIFICATION SYSTEM (LCS) GRAPH



Luminaire Lumens: Front: Low=1134.2, Medium=1657.6, High=373.8, Very High=61.2 Back: Low=1134.2, Medium=1657.6, High=373.8, Very High=61.2 Uplight: Low=0.6, High=0.0 BUG Rating : B3-U1-G1

General Driver Information

ELECTRICAL SPECIFICATIONS	50W		85W	
Туре	Constant Current, Class 2			
Input				
Input Voltage (VAC)	120V-277V (+/- 10%)			
Frequency Range (Hz)		50-60 Hz	(+/- 10%)	
	120V	277V	120V	277V
Input Current Max (A) Per Driver	0.52	0.23	0.83	0.36
THD @ Full Load	<10%	<20%	<10%	<20%
Efficiency @ Full Load	>85%	>85%	>87%	>89%
Power Factor @ Full Load	>0.9			
Output				
Output Voltage (VDC)		10-5	5VDC	
Output Current (mA) Per Driver	400-1400mA (1mA step) 700-2300mA (1mA step)			A (1mA step)
Output Ripple Current	<20% @ 1400mA <5% @ 2300mA			2300mA
Max. Output power (W) Per Driver	50W 85W			5W
Over Temp. Protection	Foldback to 50% @105°C			
Dimming Control	0-10V			
LED Power Up Time	<1sec			

ENVIRONMENTAL SPECIFICATIONS	50W	85W	
Ambient Range	-30°C to 50°C	-40°C to 55°C	
Frequency Range (Hz)	85°C (50kHrs) ³ 90°C max. (30kHrs)	85°C (50kHrs) ³ 90°C max. (30kHrs)	
EFT	IEC61000-4-4, Level 3		
Max. Storage Temp.	70°C		
Max. Relative Humidity	85% non-condensing		

IES ROAD REPORT PHOTOMETRIC FILENAME : TCLED24-70D1P1L830.IES

