

FAMLITE LIGHTING 660 NW Peacock Blvd. Port St. Lucie, FL 34986 tel: (772) 878-4944 or on the web at www.tamliteusa.com

SPECIFICATION & FEATURES

DESCRIPTION

The narrow wraparound's compact and shallow design makes it ideal for general illumination of small areas such as hallways/corridors, stairwells, education and office areas.

HOUSING

- Code compliant steel housing
- •Painted After Fabrication (PAF)- safe handling and added corrosion resistance
- •Compact and shallow design- ideal for use in small areas or hallways/corridors

LENS

Extruded low brightness prismatic acrylic lens

ELECTRICAL DETAILS

•NEC required ballast disconnect pre-installed

LISTINGS/RATINGS/COMPLIANCE

Fixtures are UL listed and suitable for damp locations.


WARRANTY

Guaranteed one year from the purchase date of the product, against mechanical defects in manufacturing.

NOTES

Product performance may vary depending on model and end user environment.

*** SPECIFICATIONS SUBJECT TO CHANGE WITHOUT NOTICE***



WLN Series Fluorescent Wraparound Narrow











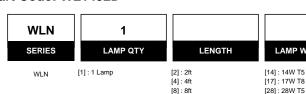
SPECIFICATIONS / DIMENSIONS



DIMENSIONS	L	W	Н
2'	24 "	5 5/8 "	4 5/8 "
4'	48 "	5 5/8 "	4 5/8 "
8'	96 "	5 5/8 "	4 5/8 "


ORDERING INFORMATION

Sample Part Code: WL1432D



LAMP WATTAGE		
•		

[54]: 54W T5



BALLAST OPTION

[BLANK]: No Options
[K]: 120-277V (2 ballast)*
[FS]: 120-277V (2 ballast)*
[FS]: 120-277V 0-10V
Series Elec. Dimming
[-LPF]: 0.77 Low Ballast
Factor 120-277V
[-HPF]: 1.18 High Ballast
Factor 120-277V
[B1]: Emerg. 500 Lum. 1
Lamp
[B2]: Emerg. 1400 Lum. 1
Lamp*
"Consult factory for 2ft fixture
availability