

CONTRACTOR:	
PROJECT:	DATE:
PREPARED BY:	MODEL#:

### DESCRIPTION





# **CHRG SERIES**

Electrify your flood application with the versatile field adjustable wattage/color selectable CHRG floods. With this knuckle/yoke flood going up to 80 watts as well as the option to field adjust wattage, color temp and a photocell you can charge into any job knowing you have what you need with the CHRG series.















# **FEATURES & SPECIFICATIONS**

#### Housing

Die Cast Aluminum

#### **Finish**

Bronze powder coat

### **Optics**

Clear Tempered Glass

#### Mounting

Knuckle mount or yoke mount

### **Dimming**

0-10v

# **Operating Temperature**

-30°C - 45°C

### Listings

UL listed to US safety standards. Suitable for wet locations. DesignLights Consortium® (DLC) qualified product. Not all versions of this product may be DLC qualified. Please check the DLC Qualified Products List at www.designlights.org/QPL to confirm which versions are qualified.

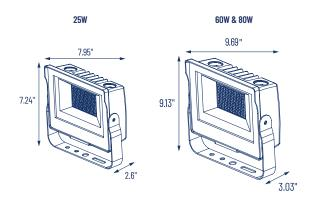
### Warranty

5-year limited warranty.

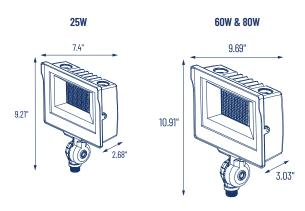
**NOTE:** Actual performance may differ as a result of end-user environment and application. All values are design or typical values, measured under laboratory conditions at 25  $^{\circ}$ C. Specifications subject to change without notice.

# **LINE DRAWINGS**

Yoke mount —



Knuckle mount





CONTRACTOR:		
PROJECT:	DATE:	
PREPARED BY:	MODEL#:	

# LIGHTING SPECIFICATIONS

SERIES	3	3K		4K		K	
	LUMENS	LPW	LUMENS	LPW	LUMENS	LPW	CRI
CHRG25 WSCSBZ	3375 LM	135 LPW	3625 LM	145 LPW	3500 LM	140 LPW	>80
CHRG25 WSCSBZK	3375 LM	135 LPW	3625 LM	145 LPW	3500 LM	140 LPW	>80
CHRG60 WSCSBZ	7800 LM	130 LPW	8700 LM	145 LPW	8400 LM	140 LPW	>80
CHRG60 WSCSBZK	7800 LM	130 LPW	8700 LM	145 LPW	8400 LM	140 LPW	>80
CHRG80 WSCSBZ	10400 LM	130 LPW	11600 LM	145 LPW	11200 LM	140 LPW	>80
CHRG80 WSCSBZK	10400 LM	130 LPW	11600 LM	145 LPW	11200 LM	140 LPW	>80

# **ELECTRICAL SPECIFICATIONS**

SERIES	WATTAGE	VOLTAGE	CRI
	25W	120-277V	>80
CHRG	60W	120-277V	>80
	80W	120-277V	>80

# ORDERING INFORMATION

Example: CHRG25WSCSBZ

SERIES	SIZE	WATTAGE	COLOR TEMP	BODY COLOR	MOUNTING	
	[25]: 25w,15w,10w	[WS]: Wattage Selectable			[Blank]: Yoke	
CHRG	[60]: 60w,50w,30w		(WS]: Wattage Selectable	[CS]: Color Selectable 3K/4K/5K	[BZ]: Bronze	
[80]: 80w,60w,40w	[80]: 80w,60w,40w				[K]: Knuckle/Yoke	

# **Mounting Options**

Product	1/2" Knuckle	Yoke Mount
CHRG25	✓	✓
CHRG60	✓	✓
CHRG80	✓	✓



CONTRACTOR:	
PROJECT:	DATE:
PREPARED BY:	MODEL#:

# **FUNCTION ADJUSTMENT**

Step 1: Open the metal plug and plastic plug counterclockwise with a screwdriver. (figure 1.3) , then slide the switch up and down to adjust the power controller, CCT controller or photocell controller in your demand. (figure 1.4)

Step 2: After adjusting the required control function (figure 1.3), tighten the metal plug and the plastic plug clockwise (figure 1.4).

Figure 1.3





Power

Controller



C

Color Temperature Controller





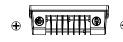


Color & Power Controller

Photocell, Color Temp. Intergrated Controller

Photocell Controller

Figure 1.4





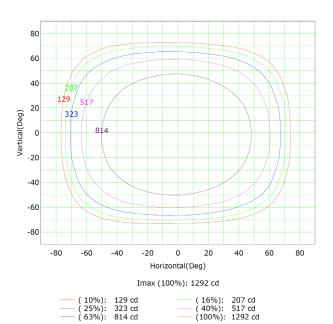


CONTRACTOR:	
PROJECT:	DATE:
PREPARED BY:	MODEL#:

# PHOTOMETRIC REPORTS

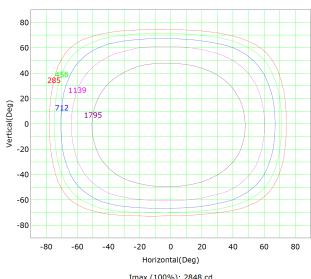
25W -

### Isocandela (rectangle)



60W -

# Isocandela (rectangle)



Imax (100%): 2848 cd

( 10%): 285 cd ( 25%): 712 cd ( 63%): 1795 cd ( 16%): 456 cd ( 40%): 1139 cd (100%): 2848 cd

80W

# Isocandela (rectangle)

